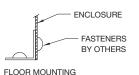


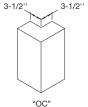


SNAP MOUNTING CHANNEL DETAIL

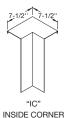




SECTION "X - X" INTERNAL JOGGLE - JOINER







"SLSRR"

SLIP - IN SECOND

**ROW BRACKET** 



"WPH"

WALL PIPE

HANGER

ACCESS DOOR

ALSO AVAILABLE IN ENCLOSURE **ACCESSORIES** 

**ENCLOSURE SECTION** BUTT TYPE STYLE ONLY NO JOGGLES OR JOINERS



"FC"

END CAP

(LEFT HAND SHOWN)

**ENCLOSURES ARE AVAILABLE IN** 1 FT. TO 8 FT. LENGTHS IN 6 IN. INCREMENTS

ENCLOSURE

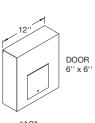
HEIGHT

"SNFBP"

SNAP FULL

BACK PANEL

ACCESS PANEL WITH ACCESS DOOR. (SECURITY LOCK OPT.)



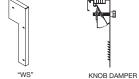
"WT"

WALL TRIM STRIP

3-1/2", 5", 7-1/2"

END CAP WITH ACCESS DOOR. LEFT SIDE SHOWN (SECURITY LOCK OPT.)

MODEL	PIPE SIZE		FIN SIZE	Α
BGVL3	STEEL	COPPER	FIN SIZE	
	N/A	3/4'', 1'', 1-1/4''	2-3/4'' x 4''	11"
	1", 1-1/4"	3/4", 1", 1-1/4"	3-1/4" x 3-1/4"	14''



"SNMC"

SNAP MOUNTING

CHANNEL



NOTE: 1) ALL ACCESSORIES OVERLAP (EXCEPT AS NOTED) 2) BUTT TYPE (INTERLOCKING) STYLE OPTIONAL (EXCEPT AS NOTED) 3) CONSULT FACTORY ON DAMPER AVAILABILITY



CONTRACTOR \_\_\_\_\_ ELEMENT \_\_\_\_ ARCHITECT \_\_\_\_\_\_ BTU \_\_\_\_ A.W.T. \_\_\_\_ E.A.T. ENGINEER \_\_\_\_\_\_ BACKPLATE \_\_\_\_\_ FULL \_\_\_\_ PARTIAL \_\_\_\_ REPRESENTATIVE \_\_\_\_\_ ENCL. GAUGE \_\_\_\_\_ MATERIAL \_\_\_\_ LOCATION \_\_\_\_\_ DAMPER \_\_\_\_\_

ZEHNDER RITTLING 100 RITTLING BLVD. • BUFFALO, NY USA 14220

JOB:

**ENCLOSURE MODEL: BGVL3** 

DATE: January 2011 DWG.NO.: BGVL3